PINNACLE PCX PINNACLE VS. VECTOR **COLUMNS & APPS** POST-COLUMN ANALYSIS PRODUCTS





PICKERING
LABORATORIES



Part of the complete integrated system of instruments, chemicals, columns, methods and support from Pickering Laboratories.

The Pinnacle PCX Sigma Series is an optimized HPLC post-column derivatization system for analysis of Amino Acids, Carbamates, Mycotoxins, Antibiotics and many other applications. This instrument is the culmination of Pickering Laboratories' 30 years of experience in post-column analysis instrument manufacturing. Each component is specifically designed to optimize the sensitivity and selectivity of post-column analysis.

Only Pickering Laboratories offers the complete package of chemicals, columns, methods and post-column systems. Because each part of the method is designed to work together, Pickering Laboratories can offer the extraordinary promise that the analysis is guaranteed to work for the intended application.

The Pinnacle PCX reflects the ease of use, reliability and ruggedness you have come to expect from Pickering Laboratories.

SYSTEM DESIGN ADVANCEMENTS RESULT IN OPTIMIZED ANALYSIS

- The electronic syringe pump provides true pulse-free flow for superior sensitivity and consistency. The pump cylinder and head is made form a single piece of inert ceramic for durability and non-reactivity.
- Electronic valves eliminate troublesome check valves and allow automated pump flushing.
- The quick-change reactor cartridge makes application switching easy and replacements quick and inexpensive.
- The Column oven utilizes circulating air for consistency of heating and quick cooling within 1°C of set point.
- Inert flow paths extend system life and reduce maintenance.
- The PCX Control software allows for precise control of the reagent delivery and conservation.
- Column oven temperature gradient programming improves separation and run times. Pinnacle PCX is the only Post-column system with this feature.
- Works with any HPLC system.

FEATURES & BENEFITS

- ➤ WORKS WITH ALL HPLC SYSTEMS Expand the usefulness of your existing HPLC
- → ALL COMPONENTS SPECIFICALLY DESIGNED FOR POST-COLUMN DERIVATIZATION No disadvantages of 'off the shelf' component compromises
- ➡ ELECTRONIC SYRINGE PUMP True pulse free flow for greater sensitivity

AUTOMATIC PISTON WASH AND PROGRAMMABLE SYSTEM FLUSH

- System protection and longer system life
 - TEMPERATURE GRADIENT PROGRAMMABLE COLUMN OVEN
- Improves separation, provides analytical flexibility, improves runtimes and speeds up column cleaning

- **ELECTRONIC VALVES** No expensive check valves to service and replace
- QUICK CHANGE REACTOR CARTRIDGES Fast application switching and cartridge replacements
- ALL FLUIDICS ON FRONT PANEL Easy leak checks, easy access to finger tight fittings
- **INERT FLOW PATH** No metal contamination and long system life
- AMINO ACID ANALYSIS Use your existing HPLC, no need to purchase a dedicated amino acid analyzer
- LCD DISPLAY Continuous system monitoring
- FULL 32 BIT PC CONTROL WINDOWS SOFTWARE Ease of operation and reagent conservation
- PROGRAM STORAGE Flexible application setup
- LOG FILES Continuous data collection of system status and error messages can be sent to Pickering Laboratories support.

TEMPERATURE GRADIENT FEATURES

→ THE PROGRAMMABLE TEMPERATURE GRADIENT ADVANTAGE The Pinnacle PCX provides a unique opportunity to combine eluant gradient capabilities of modern HPLC instruments with programmable column temperature gradients. As might be expected this capability helps reduce analysis time. Even more significantly is the ability to resolve coelutions: consider such metabolic markers as allolsoleucine (MSUD) and Agrininosuccinic acid (ASA). Under standard isothermal conditions these amino acids coelute with Cystathionine and Isoleucine respectively but are resolved using a targeted temperature gradient program.

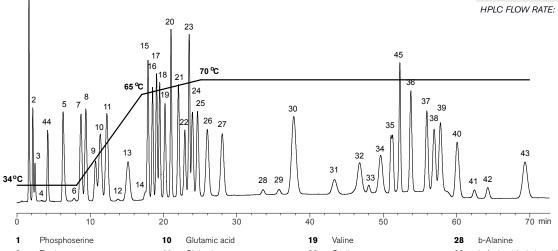
The ability to accomplish this derives from the multiple retention mechanisms of the gel-type resins employed in ion-exchange. That all the amino acids appear in the same chromatogram is testament to the dominance of ionexchange. However, the exact position is influenced by an array of mechanisms including partitioning, adsorption, charge exclusion, etc. So even though two amino acids might coelute their proximity is incidental. And since retention processes are affected differently by changes in pH, salt concentration and temperature all the parameters have significant influence on selectivity.

COLUMN OVEN PROGRAM				
TIME TEMP °C				
0	34			
6	34			
17	65			
25	70			
70	70			
71	34			

REAGENT FLOW RATE: 0.5 mL/min

HPLC PROGRAM				
TIME	1700-1125 %	LI365 %	LI375 %	RG003 %
0	100	0	0	0
10	100	0	0	0
19	40	60	0	0
32	0	100	0	0
43	0	100	0	0
43.1	0	0	100	0
57	0	0	100	0
57.1	0	0	70	30
72	0	0	70	30
72.1	100	0	0	0

HPLC FLOW RATE: 0.55 mL/min, INITIAL TEMP.: 34 °C



1	Phosphoserine	10	Glutamic acid	19	Valine	28	b-Alanine
2	Taurine	11	Glutamine	20	Cystine	29	b-Amino-i-butyric acid
3	Phosphoethanolamine	12	Sarcosine	21	Methionine	30	Homocystine
4	Urea	13	a-Aminoadipic acid	22	Allo-Isoleucine	31	g-Aminobutyric acid
5	Aspartic acid	14	Proline	23	Cystathionine	32	Tryptophan
6	Hydroxyproline	15	Glycine	24	Isoleucine	33	Ethanolamine
7	Threonine	16	Alanine	25	Leucine	34	Ammonia
8	Serine	17	Citrulline	26	Tyrosine	35	Hydroxylysines
9	Asparagine	18	a-Amino-n-hutvric acid	27	Phenylalanine	36	Ornitine

ne	37	Lysine
o-i-butyric acid	38	1-Methylhistidine
ystine	39	Histidine
obutyric acid	40	3-Methylhistidine
han	41	Anserine
amine	42	Carnosine
ia	43	Arginine

Glucosaminic Acid*

2-Aminoethyl-cysteine (AEC)*

*Internal Standard

NOTE: This method utilizes column temperature gradient. Use Pinnacle PCX column oven or HPLC column oven with temperature gradient capabilities.

High-efficiency Lithium for Physiological samples using temperature gradient

PCX CONTROL SOFTWARE

The Pinnacle PCX Sigma Series is controlled by the PCX Control Software running on Microsoft Windows. Compatible with Windows XP, Vista or Windows 7. Using the same computer as the HPLC the PCX Control Software interfaces easily with Agilent Chemstation or with any other modern HPLC using a relay connection. The computer can physically connect to the Pinnacle PCX unit through USB cable or Ethernet network protocol.

After an easy installation and configuration the software runs in a window or as an icon on the system desktop. The main screen displays an emulation of the digital LCD display of the system where all PCX functions of temperature, flow rate and system status are displayed in real time. This allows for monitoring and control of the PCX and HPLC from one computer.

Methods are managed in the Method window. Here methods are created, edited and saved to create a library for all application parameters. A sequence table is used to schedule multiple runs of the same or different methods in a series. At the end of the sequence a full system flush can be programmed.

System & pump performance can be evaluated in the maintenance menu where you'll find a pump pressure test and system pressure test. A system log file continually records system status and error messages for later reference and can be sent to Pickering Support for remote diagnostics.



Realtime synchronization with Pinnacle PCX.



COMPONENTS

→ ELECTRONIC SYRINGE PUMP AND VALVES
The syringe pump cylinder and head is made
from a single piece of 99.9 % Alumina for
ruggedness and nonreactivity. The piston surface
is made from peek with an inert o-ring seal. The
piston seal is protected by an automatic piston
wash system that provides long seal life. The
programmable flow rates range from 50 µl to
1500 µl/minute with less than a 60 second
refill cycle. The electronic valves utilize peek and
teflon in an interference fit interface with a port
layout that eliminates cross contamination.

→ REACTOR

The reactor is designed for quick heating and ease of application switching. The heating and control electronics are in a base unit of the reactor while the coil volumes are inserted with a 'quick-change' cartridge in the front of the fluidics panel. The temperature range holds within 1 °C resolution from 5 °C above ambient to 130 °C.

→ COLUMN HEATER

The column heater utilizes recirculating air flow technology to provide quick, uniform column heating. Fast column cooling is assisted by the introduction of a fresh air flow into the chamber. The temperature range holds within 1 °C resolution from 5 °C above ambient to 75 °C. The temperatures can be programmed for a gradient with as many steps as required for fine-tuning an analysis.

→ USABILITY DESIGN

The design of the Pinnacle PCX Delta Series is focused on ease of use, quick monitoring, and rapid service. Lab bench space is conserved by the narrow and tall configuration. All the fluidics are on the front panel for easy monitoring and configuration. A convenient drip tray is locked below to catch fluids during tubing changes. The side panels quickly slide off to reveal all the mechanical components on one side and all the electronics on the other side. A removable reagent tray is integrated into the top of the unit for easy inspection and access. The gas manifold is integrated into the system for ease of set-up and especially for reagent preparation and switching. The temperature gradient column oven is oriented for easy column attachment and switching. The LCD provides real time monitoring of the system status and programs.



- 1 REAGENTS
- 2 DISPLAY
- 3 PUMP TWO
- 4 VALVE TWO
- 5 COLUMN OVEN
- 6 AMBIENT REACTOR COIL
- 7 REACTOR COIL
- 8 TRANSDUCER
- 9 VALVE ONE
- 10 PUMP ONE
- 11 DRIP TRAY

SPECIFICATIONS

- → DIMENSIONS
 - 21.25 H x 10.5 W x 18.25 D
- → WEIGHT
 - 48 lbs
- **→** ELECTRICAL
 - 100-120 V, 50/50 Hz, 1.7 A, 200 W or 200-240 V, 50/60 Hz, 0.8 A, 200 W
 - Mains voltage ± 10 % of nominal
 - Installation (over voltage) category II, pollution degree 2
- → ENVIRONMENTAL
 - · Indoor use only
 - · Altitude up to 6500 ft
 - Ambient Temperature 15 ° 25 °C
 - Relative humidity up to 80 % at 31 °C
- → REAGENT PUMPS
 - True pulse-free syringe pump
 - · Single piece ceramic barrel
 - · Completely inert flow path
 - · Maximum operating pressure 500 psi
 - · Programmable flow-rate
 - Flow range; 50 μL to 1500 μL/minute
 - Refill cycle of 60 seconds
 - · Automatic piston wash
 - Automatic reagent flush cycle
 - · No check valves
- → REACTOR
 - Heated reactor for temperature from 5 °C above ambient to 130 °C
 - · Easy replacement coil cartridges
 - · Range of reactor dwell volumes; 0.1 mL to 3 mL
 - Reaction coil withstands up to 42 bar (600 psi) inlet pressure at 130 °C
 - Thermal safety switch limits temperature to 150 °C to prevent damage
 - · Fast response

→ SAFEGUARDS

- In-line check valve: Prevents reagent back flow into the column when HPLC pressure drops
- · Replaceable reagent filters: Prevent reactor fouling
- Post-column system over pressure: A pre-calibrated relief valve opens at 35 bar (500 psi) to prevent rupture of the post-column reactor tubing in the event of down-stream blockage
- Back-pressure regulator: Applies 7 bar (100 psi) to the detector flow cell outlet (waste) to prevent detector noise and precipitation due to out-gassing or boiling

→ COLUMN HEATER AND REACTOR CONTROLLER

- Heater accepts 6 or 8 mm OD (0.25 or 0.31 inch) x 50-250 mm in length Column and guard
- · Programmable Temperature gradient
- Temperature holds within ± 1 °C resolution from 5 °C above ambient to 75 °C
- Easy column access

▶ INSTRUMENT PACKAGE AND FLOW PATH

- · Advanced fluidics valve management system
- · Easy access to internal components
- · Standard fittings
- · Post-column pressure relief valves
- · Side panels easily remove for service
- · Integrated Reagent reservoir tray
- · Corrosion proof pan and panels

→ DISPLAY

- Back light LCD
- · Real time temperature and pressure display
- · System Status icons
- · Simple system control interface

→ GAS PRESSURE MANIFOLD AND REGULATOR

- · Panel mount manifold
- Regulator maintains 0.3 bar (3-5 psi) on reagent reservoirs with 3-5 bar (45-75 psi) source pressure
- Safety Pressure-relief valve opens at 6 bar (8 psi)
- Manifold with anti-siphon valves has two 1/4-28 fittings

APPLICATIONS

- → AMINO ACIDS
- → CARBAMATE PESTICIDES
- → GLYPHOSATE HERBICIDE
- → MULTI RESIDUE MYCOTOXIN IN FEEDS
- → AMINOGLYCOSIDE ANTIBIOTICS
- → BIOGENIC AMINES
- **→** POLYETHER ANTIBIOTICS
- **→** BROMATE
- → FORMALDEHYDE
- → CHROMIUM VI
- → GUANIDINOS
- → HEXOSAMINES
- ▶ PARALYTIC SHELLFISH TOXINS
- → PKU / MSUD
- → PARAQUAT & DIQUAT
- → POLYPHOSPHATES/PHOSPHONATES
- → SULFA DRUGS
- → TRANSITION/RARE EARTH METALS
- → VITAMINS B1, B6
- **→** CUSTOM APPLICATIONS

INTEGRATED SYSTEM

→ COMPLETELY INTEGRATED ANALYSIS SYSTEM

Only Pickering Laboratories offers the complete package of reagents, columns, methods and post-column systems. Because each part of the method is designed to work together, Pickering Laboratories can offer the extraordinary promise that the analysis is guaranteed to work for the intended application.

→ COLUMNS

Pickering Laboratories manufactures optimized cation-exchange and reverse-phase columns for specific analytical applications. Each column is guaranteed to separate the analytes of interest when used according to the specific protocol. Each column is manufactured to GMP quality standards and each column packaged with the specific quality assurance application chromatogram.

Cation-exchange columns are packed with fully sulfonated polystyrene divinylbenzene resin. These resins are very durable under high pressures with wide pH stability and high selectivity and reproducibility. These columns offer long lifetimes and reproducibility over hundreds of injections.

→ CHEMISTRY

All Pickering Laboratories chemistries are Chromatographic Grade™ and optimized for analytical use. Through exhaustive validation and confirmation by analytical laboratories the Pickering Laboratories Reagents and Chemicals have a reputation worldwide for quality and reliability in all analytical systems and methods.

→ SUPPORT

All applications, systems and products are supported by a team of application chemists available for phone and email consultation. We believe the quality of our products includes the quality of our support for your analysis.

→ FACTORY AUTHORIZED SERVICE CONTRACTS

Now Pickering Laboratories offers Services Contracts that include on site visits and Preventative Maintenance visits. Visit our web site for more information.





The Vector PCX instrument is the newest addition to the Pickering family of post-column derivatization systems. Introduced a year after the Pinnacle PCX launch, the new Vector PCX serves as another post-column choice ideal for application-specific methods.

Vector PCX provides the selectivity and sensitivity required for most standard post-column applications while being reliable and easy to use. Since Vector PCX does not have a column oven it is important to use the HPLC column oven to ensure stable column temperature and prevent retention time drifts and separation problems.

Designed as a step-up from our previous model PCX5200, the Vector PCX has several improvements and innovations.

FEATURE HIGHLIGHTS

- → WORKS WITH ANY HPLC
- → RUGGED AND DEPENDABLE
- → AUTOMATIC PISTON-WASH
- → LOW-PULSATION FLOW

APPLICATIONS

- → AMINO ACIDS
- → CARBAMATE PESTICIDES
- → GLYPHOSATE HERBICIDE
- → MULTI RESIDUE MYCOTOXIN IN FEEDS
- **→** AMINOGLYCOSIDE ANTIBIOTICS
- **▶** BIOGENIC AMINES
- **→** POLYETHER ANTIBIOTICS
- **→** BROMATE
- **→** FORMALDEHYDE
- → CHROMIUM VI

- GUANIDINOS
- → HEXOSAMINES
- → PARALYTIC SHELLFISH TOXINS
- → PKU / MSUD
- → PARAQUAT & DIQUAT
- → POLYPHOSPHATES/PHOSPHONATES
- **→** SULFA DRUGS
- → TRANSITION/RARE EARTH METALS
- → VITAMINS B1, B6
- **→** CUSTOM APPLICATIONS

SPECIFICATIONS

- **→** DIMENSIONS
 - (H x W x D): 43 x 21.6 x 41.2 cm (17 x 8.75 x 16 inches)
- → WEIGHT
 - 11.5 kg (25.3 lb.)
- **→** ELECTRICAL
 - 100 120 V, 50/60 Hz 1.7 A, 200 W or 200-240 V, 50/60 Hz, 0.8 A, 200 W
 Mains voltage ± 10 % of nominal Installation (overvoltage) category II, pollution degree 2
- → REAGENT PUMPS
 - · Independently adjustable, low-pulsation
 - Adjustable from 0.05 to 2.00 mL/minute against backpressures of up to 2000 psi
 - Flow Accuracy 3 % for flowrates of 0.33 ml/min and above, 0.01 ml/min for flowrates below 0.33 ml/min
 - Flow Precision 0.5 % RSD
 - · Sapphire pistons
 - · Liquid ends; including check valve housing PEEK
 - PEEK Bypass/purge valves for each pump located on front of instrument panel
 - · Automatic Piston wash
- → FLOW PATH
 - Independent pressure transducer for each pump 210 bar (0-3000 psi)
 - Diamond-packed restrictors, match to flow rate and viscosity of reagents
 - · PEEK Bypass/purge valves
 - · Replaceable reagent filter
 - · PEEK mixing manifold
- **→** REACTOR
 - Heater reactor controls at ± 0.4 °C for temperatures from 10 °C above ambient to 130 °C. Range of reactor dwell volumes, depending upon application
 - Reaction coil withstands up to 42 bar (600 psi) inlet pressure at 130 °C
 - LCD display of actual temperature or set point
 - Thermal safety switch limits temperature to 150 °C

→ SAFEGUARDS

· Post-column Reagent Backflow

A pressure switch installed between LC (eluant) pump and sample injector turns off power to reagent pumps and reactor when the eluant pump pressure drops to 35 bar (500 psi), ensuring that reagent will not flow upstream and damage the analytical column. Low eluant pressure can result from power failure, eluant pump malfunction, automatic or intentional shutdown, or an empty reservoir. The Vector PCX will not restart automatically.

- Post-column System Over-pressure
 A relief valve pre-calibrated to open at 35 bar (500 psi) pre-vents rupture of the post-column reactor tubing in the event of downstream blockage, and reduces the possibility that all or part of the reagent flow will be diverted to the column
- Detector Noise, Precipitation
 Back-pressure regulator applies 7 bar (100 psi) to the detector noise and precipitation due to solvent outgassing or boiling adjustable (2-10 bar)
- → GAS PRESSURE MANIFOLD AND REGULATOR
 - Regulator maintains 0.3 bar (3-5 psi) on reagent reservoirs with 3-5 bar (45-75 psi) source pressure
 - Pressure-relief valve opens at 0.7 bar (10 psi)
 - · Manifold has two 1/4-28 tubing connections
- → PRESSURIZED REAGENT RESERVOIR
 - One liter capacity (2 and 5 L reservoirs available)
 - Maintained under inert gas pressure to inhibit oxidation of OPA or other oxygen-sensitive reagents
 - Valve built into reservoir cap permits sparging during reagent preparation
 - Reagent reservoirs fitted with 3.1 mm OD oxygen-impermeable Saran tubing for oxygen-sensitive reagents and/or with 3.1 mm OD FEP tubing.
 - Check-values on the gas lines prevents back-flow of the reagent into the manifold in case of pressure drop.



The Pinnacle PCX and Vector PCX are Post-Column Derivatization instruments designed with features and capabilities that satisfy diverse laboratory requirements.

This reference chart lists comparisons of specific features and applications for the Pinnacle PCX and the Vector PCX

FEATURES COMPARISON OF PINNACLE PCX AND VECTOR PCX			
FEATURES	PINNACLE PCX	VECTOR PCX	
Works with All HPLC Systems	Yes	Yes	
All Components specifically designed for	V		
Post-Column Derivatization	Yes	No	
Pump Technology	Syringe	Reciprocating	
Piston Wash	Automatic	Automatic	
Programmable System Flush	Yes	No	
Column Oven	Yes	No	
Temperature Gradient Column Oven	Yes	No	
Automatic Column Oven Cool Down (10 min)	Yes	No	
Electronic Valves	Yes	No	
Check Valves	No	Yes	
Flow Restrictors	No	Yes	
Quick Change Reactor Cartridges	Yes	No	
All Fluidics on Front Panel	Yes	No	
Inert Flow Path	Standard	Custom	
LCD Display	Graphical	Text	
Full 32 bit PC Control Windows Software	Included	No	
Program Storage	Unlimited	No	
Network Enabled	Yes	No	
Remote Diagnostics	Yes	Yes	
Reduced Bench Space	Yes	No	
Integrated Reagent Tray	Yes	No	
Integrated Spill Tray	Yes	No	
Integrated Lab Gas Manifold	Yes	Yes	
Reduce Maintenance Costs	Yes	No	
Reduce Reagent Usage/Costs	Yes	No	



Used for Detection Enhancement for Aflatoxins, Phenylurea Pesticides, Barbiturates and Other Compounds.

Photochemical derivatization is a simple, inexpensive and flexible technique that improves sensitivity and selectivity of detection for a broad range of analytes. Among the applications for the photochemical reactor are analysis of Aflatoxins in foods, Phenylurea Pesticides in water and Barbiturates in biological samples. Photochemical derivatization also allows identification of closely related compounds such as polyphenols.

Pickering Laboratories Multi-residue Mycotoxins method for DON, Aflatoxins, Fumonisins, Ochratoxin A and Zearalenone employs photochemical derivatization for Aflatoxins, allowing detection at sub-ppb levels.

The photochemical reactor has a 254 nm lamp and a knitted reactor coil.

FEATURE HIGHLIGHTS


- 254 nm UV Low Pressure Lamp With Cooled Reflector Tube
- Long Term Stability Of Lamp And Coil
- · High Light Transmission
- Safety Shut-off Turns Off Lamp If Cover Is Removed
- Robust Steel Housing To Meet Laboratory Requirements
- Special Designed Fluorocarbon Coil
- Comparable To Electrochemical Derivatization With Cobra Cell (DG Joint Research Center Of The European Commission In The Institute For Health And Consumer Protection)
- AOAC Accepted Methodology
- · Standard Reactor Volume Is 1.0 mL

APPLICATIONS

- ◆ AFLATOXIN
- → PHENYLUREA PESTICIDES
- **→** BARBITURATES
- → TAMOXIFEN
- OTHER INDOLE-CONTAINING MYCOTOXINS

UVE™ SPECIFICATIONS			
CE CERTIFIED Yes			
UV LAMP	254 nm		
REACTOR COIL Special			
DIMENSIONS 14.5 x 8.5 x 27 cm			
POWER INPUT 50 W			
WEIGHT 3 kg			

UVE™ CATALOG INFORMATION			
CATALOG NO.	DESCRIPTION		
1100-3347	Photochemical Reactor 1.0 mL, 120 V		
1100-3348	Photochemical Reactor 1.0 mL, 240 V		
1552-0024	Lamp, 254 UV, Photochemical		
1100-3505	Reactor Coil,		



Pickering Laboratories columns and guards are intended for specific applications that require post-column derivatization. This technology guarantees detection of certain classes of compounds at very low concentrations—amino acids, carbamate pesticides and polyamines, for example.

Each column is packed and tested to separate the target compounds according to Pickering's chromatographic quality control standards and published analytical method. The following acceptance criteria apply to all of Pickering's columns:

- With guard column installed, produce a specified chromatogram of the compounds in a standard test mixture.
- Separate the compounds in the established order, with specified resolution of critical pairs.
- Operate within the specified range of back pressure.
- Be free of contaminating material which can cause baseline artifacts.

Only after all criteria have been met can the column's serial number and label be applied.

Quite simply, the column is guaranteed to produce a chromatogram for its intended application if it is operated according to the conditions and methods prescribed by Pickering Laboratories.

ABOUT GUARD COLUMNS

While it is true that any of our columns may be run without a guard, the practical consequence is a shorter column lifetime. Guard columns provide protection against contamination without affecting column efficiency. It is far less expensive to replace or repack a guard than an analytical column.

APPLICATIONS

- → AMINO ACIDS
- → CARBAMATE PESTICIDES
- → GLYPHOSATE HERBICIDE
- **→** MULTI RESIDUE MYCOTOXIN IN FEEDS
- **→** AMINOGLYCOSIDE ANTIBIOTICS
- → BIOGENIC AMINES
- → POLYETHER ANTIBIOTICS
- → BROMATE
- → FORMALDEHYDE
- → CHROMIUM VI
- → GUANIDINOS
- → HEXOSAMINES
- ▶ PARALYTIC SHELLFISH TOXINS
- → PKU / MSUD
- → PARAQUAT & DIQUAT
- → POLYPHOSPHATES/PHOSPHONATES
- → SULFA DRUGS
- **→** TRANSITION/RARE EARTH METALS
- → VITAMINS B1, B6
- → CUSTOM APPLICATIONS

30-MIN HIGH-EFFICIENCY SODIUM CATION-EXCHANGE **COLUMN (4.6 X 110 MM)**

CATALOG NUMBER 1154110T USE WITH CATION-EXCHANGE GARD™ COLUMN PROTECTION SYSTEM 1700-3102 USE FOR PROTEIN AND OXIDIZED FEEDS HYDROLYSATE **TEMPERATURE GRADIENT**

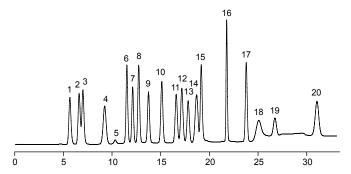


Fig 1. Chromatogram of protein hydrolysate standard

1	Aspartic Acid
2	Threonine
3	Serine
4	Glutamic Acid
5	Proline
6	Glycine
7	Alanine
8	Cystine

9	Valine
10	Methionine
11	Isoleucine

12 Leucine 13 Norleucine 14 Tyrosine

15 Phenylalanine 16 Histidine

17	Lysine
18	Tryptophar
19	Ammonia
20	Arginine

21 Cysteic Acid Methionine Sulfone

METHOD FOR PROTEIN HYDROLYSATE SAMPLES				
TIME	Na315 %	Na425 %	Na640 %	RG011 %
0	100	0	0	0
4.0	100	0	0	0
15.0	0	100	0	0
16.0	0	0	100	0
31.0	0	0	100	0
31.1	0	0	0	100
33.0	0	0	0	100
33.1	100	0	0	0
40	100	0	0	0
HPLC FLOW RATE: 0.6 mL/min				

ES	COLUMN OVEN PROGRAM		
%	TIME	TEMP °C	
	0	46	
	4	46	
	9	70	
	32	70	
)	33	46	
)			

INITIAL TEMP: 46 °C

INJECTION VOLUME: 10 mL OF 0.25 mmole/mL STD.

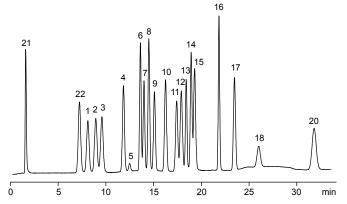


Fig 2. Chromatogram of oxidized feeds hydrolysate standard

1	Aspartic Acid	9	Valine	17	Lysine
2	Threonine	10	Methionine	18	Tryptophan
3	Serine	11	Isoleucine	19	Ammonia
4	Glutamic Acid	12	Leucine	20	Arginine
5	Proline	13	Norleucine	21	Cysteic Acid
6	Glycine	14	Tyrosine	22	Methionine Sulfone
7	Alanine	15	Phenylalanine		
8	Cystine	16	Histidine		

METHOD FOR OXIDIZED FEEDS HYDROLYSATE SAMPLES							
TIME	Na270 %	Na425 %	Na640 %	RG011 %			
0	100	0	0	0			
4.0	100	0	0	0			
15.0	0	100	0	0			
16.0	0	0	100	0			
31.0	0	0	100	0			
31.1	0	0	0	100			
33.0	0	0	0	100			
33.1	100	0	0	0			
40	100	0	0	0			

HPLC FLOW RATE: 0.6 mL/min INITIAL TEMP:: 55 °C INJECTION VOLUME: 10 mL OF 0.25 mmole/mL STD.

	METHOD HYDR		LUMN PROGRAM			
ī	Na270 %	Na425 %	Na640 %	RG011 %	TIME	TEMP °C
	100	0	0	0	0	55
	100	0	0	0	12	55
)	0	100	0	0	17	70
)	0	0	100	0	32	70
)	0	0	100	0	33	55
	0	0	0	100		
)	0	0	0	100		
	100	0	0	0		

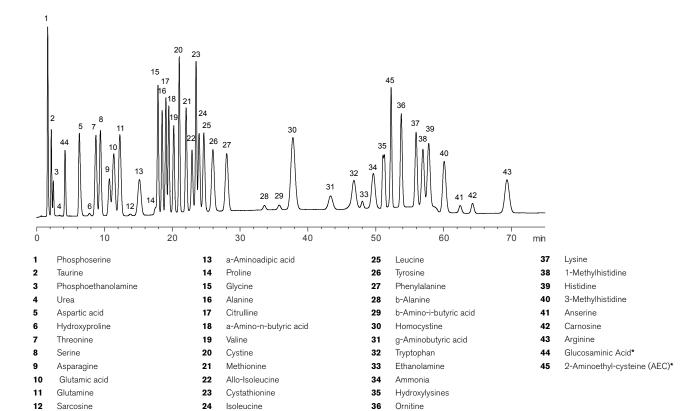
70-MIN HIGH-EFFICIENCY LITHIUM CATION-EXCHANGE COLUMN (4.6 X 75 MM)

CATALOG NUMBER 0354675T
USE WITH CATION-EXCHANGE GARD™ COLUMN PROTECTION SYSTEM
USE FOR PHYSIOLOGICAL SAMPLES
TEMPERATURE GRADIENT

	HPLC PROGRAM								
TIME	1700-1125 %	LI365 %	L1375 %	RG003 %					
0	100	0	0	0					
10	100	0	0	0					
19	40	60	0	0					
32	0	100	0	0					
43	0	100	0	0					
43.1	0	0	100	0					
57	0	0	100	0					
57.1	0	0	70	30					
72	0	0	70	30					
72.1	100	0	0	0					

COLUMN OVEN PROGRAM						
TIME	TEMP °C					
0	34					
6	34					
17	65					
25	70					
70	70					
71	34					
REAGENT FLOV	V RATE: 0.5 mL/min					

HPLC FLOW RATE: 0.55 mL/min, INITIAL TEMP.: 34 °C



*Internal Standard

NOTE: This method utilizes column temperature gradient. Use Pinnacle PCX column oven or HPLC column oven with temperature gradient capabilities.

CARBAMATE PESTICIDE ANALYSIS COLUMNS

Pickering Laboratories carbamate columns are guaranteed to produce the separation of carbamate residues, specified by EPA and AOAC methods. For C₁₈ columns, two water/methanol gradient conditions are available for analysis of methanolic and water samples. Expanded resolution C₈ column is capable of separating as many as 23 carbamates with either water/methanol or water/acetonitrile gradients. The difference in selectivity between Methanol and Acetonitrile protocols could be used for confirming peak identification.

 $Post-column\ conditions\ for\ pesticide\ analysis:$

Reagent 1: Hydrolysis reagent CB130 or CB130.2

Reagent 2:100 mg of OPA, 2 g Thiofluor™

in 950 mL of CB910

Reactor 1: 100 °C, 0.5 mL

Reactor 2: ambient. 0.1 mL

Reagents flow rate: 0.3 mL/min

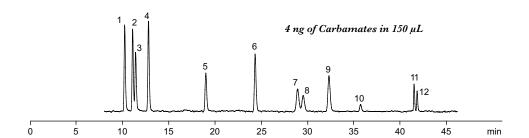
Detection:

Fluorometer: $\lambda_{\rm ex}$ 330 nm, $\lambda_{\rm em}$ 465 nm

The recommended gradient conditions are subject to change without notice. This may happen because of lot changes in the columns, or improvements in the overall method.

The recommended gradient for the column will always be included in the column package, and it supersedes the information in this catalog.

CARBAMATE COLUMN 1846250 (4.6 X 250 MM), C₁₈, 5 µM



CONDITIONS FOR AQUEOUS SAMPLES							
TIME (MIN)	WATER %	MEOH %					
0	100	0					
1	100	0					
1.1	82	18					
36	30	70					
39	30	70					
39.1	0	100					
41	0	100					
41.1	100	0					
55	100	0					

FLOW RATE: 1 mL/min, COLUMN TEMP:: 42 °C, INJECTION VOLUME: Up to 400 []L

		2	4 	25 ng of Carbamates in 10 μL						
		1 3		5	6	7	9	10	11 12	
0	5	10	15	20	25	30	35	40	45	50 min

- Aldicarb sulfoxide
- 2 Aldicarb sulfone
- 3 Oxamyl4 Methomyl

- 5 3-Hydroxycarbofuran
- 6 Aldicarb
- PropoxurCarbofuran
- 9 Carbaryl
- 10 1-Naphthol
- 11 Methiocarb
- 12 BDMC (internal standard)

CONDITIONS FOR METHANOLIC SAMPLES							
TIME (MIN)	TIME (MIN) WATER % MEOH %						
0	85	15					
1	85	15					
44	25	75					
44.1	0	100					
49	0	100					
49.1	85	15					
57	85	15					

FLOW RATE: 1 mL/min, COLUMN TEMP.: 42 °C, INJECTION VOLUME: 10 []L

CLEAN-UP AND DETERMINATION OF AFLATOXINS IN PEANUT AND PEANUT BUTTER USING IMMUNOAFFINITY CLEAN-UP WITH HPLC - POST-COLUMN UVE PHOTOCHEMICAL DERIVATIZATION

Wendy Rasmussen, Maria Ofitserova, PhD

BACKGROUND

Aflatoxins occur naturally in peanuts, cottonseed, corn, and dried chili pepper as well as many mixed or processed foods and feeds. Of significant assistance is the cleanup of extracts by an Immunoaffinity column containing antibodies specific to the Mycotoxin of interest. We used a simple, sensitive and robust HPLC method with post-column photochemical derivatization and fluorescence detection to analyze Aflatoxins B1, B2, G1, G2 in peanut butter and ground peanuts. The UVE™ (LCTech, Germany) photochemical reactor requires no additional reagents and is easy to install between the HPLC column and FLD detector. The proposed method and instrumentation allows quick and efficient detection of Aflatoxins at the low ppb level.

PROJECT OVERVIEW

As part of a NIST study, we analyzed check samples of peanuts and peanut butter. The extracts were cleaned up using the AflaCLEAN™ (LCTech, Germany) Immunoaffinity columns for Aflatoxin B1, B2, G1, G2.

For the handling of the columns, we used the AcceCLEAN automated system that processes three samples simultaneously. We then analyzed the cleaned extracts using HPLC and post-column Photochemical derivatization using the UVE Photochemical Reactor.

The Immunoaffinity columns provide an easy, specific cleanup for Aflatoxins while the UVE photochemical reactor transforms B1 & G1 into stable fluorescent derivatives. The UVE derivatization module requires no additional reagents and is easy to install between the HPLC column and FLD detector.

ISOLATION OF AFLATOXINS B1, B2, G1, G2

Blend 20g of sample at high speed with extraction solution (100 mL of Methanol/water 80/20, 50 mL of Hexane, 2 g NaCl) and filter through fluted paper. Dilute 14 mL of aqueous layer with 86 mL of PBS buffer (pH7.2), filter and apply 11 mL of solution on AflaCLEAN™ Immunoafinity column. The toxins are eluted with 2 mL of Methanol and analyzed using HPLC with photochemical derivatization.

Table 1. Peanut butter (NIST SRM2387) - control sample

	AFLATOXIN B1	AFLATOXIN B2	TOTAL AFLATOXINS
Target value, ng/g	4.2 ± 0.9	0.7 ± 0.3	5.0 ± 0.5
Packet A, ng/g	4.47	0.73	5.2
Packet B, ng/g	4.76	0.96	5.72
Packet C, ng/g	4.74	0.8	5.54

Table 2. Ground peanuts sample

	AFLATOXIN B1	AFLATOXIN B2	AFLATOXIN G1	AFLATOXIN G2	TOTAL AFLATOXINS
Packet A, ng/g	6.21	1.82	1.74	1.24	11.01
Packet B, ng/g	6.45	1.65	2.02	1.3	11.42
Packet C, ng/g	5.73	1.78	2.07	1.52	11.1

ANALYTICAL CONDITIONS

Analytical Column: Mycotox™

(Pickering Laboratories, Inc), C₁₈, 4.6x250 mm

HPLC Eluent: Sodium Phosphate buffer

(Cat #1700-1108)/Methanol/ Acetonitrile (57/28/15)

Flow Rate: 1 mL/min
Injection Volume: 30 µL

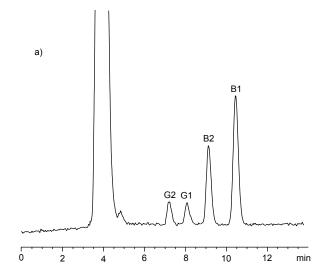
FLD: Excitation 365 nm, Emission 430 nm

RESULTS & DISCUSSION

The 6-point calibration curves were built in the range of 11.49 – 0.24 ppb for B1, 3.29 – 0.07 ppb for B2 and G2, 9.85 – 0.21 ppb for G1 with R2 exceeding 0.999.

There were no matrix interferences present after the sample clean up using the Immunoaffinity columns, and using the AcceCLEAN, we were able to cleanup 30 samples automatically in just a few hours.

Using the IAC columns, AcceCLEAN to handle the columns, and the UVE reactor to derivatize, we were able to detect low levels of Aflatoxin quickly and efficiently.



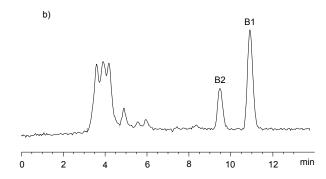


Fig. 1 Chromatograms of a) Ground peanuts; b) NIST SRM2387 peanut butter sample. All samples are part of NIST Exercise E (April 2010).



Pickering Laboratories, Inc. 1280 Space Park Way / Mountain View, CA 94043

sales@pickeringlabs.com / support@pickeringlabs.com 800-654-3330 / 650-694-6700 / Fax: 650-968-0749