

Biodiesel Solutions

Innovative Products for Simple, Reliable Biodiesel Analysis

- MXT-Biodiesel TG, Rtx-Biodiesel TG, and FAMEWAX columns—engineered specifically for high-performance biodiesel analysis.
- GC accessories to simplify your lab work and increase productivity.

• High-quality standards for reliable use.

Integrated retention gaps—

The Ultimate Biodiesel Solution!

See page 8 for details



Pure Chromatography

www.restek.com



Introduction to Biodiesel

Biodiesel is one of the alternative fuels commonly available today. It may be used in engines, either pure or blended with diesel fuel, to reduce exhaust pollutants. It can be produced easily from sunflowers, soy, rapeseed, tallow, lard, yellow grease, marine sources, and other sources. Chemically, it is the product obtained when a vegetable or animal fat is reacted with an alcohol in the presence of an acidic or basic catalyst to produce fatty acid methyl esters (FAMEs).

Methods used to test the quality of biodiesel fuels can be categorized into four types based on the target compounds: ASTM D6584 and EN 14105 test for total glycerin; EN 14103 tests for FAMEs; EN15779 tests for presence of methyl esters of polyunsaturated fatty acids (PUFAs); and EN 14110 tests for residual methanol. As shown in this brochure, Restek's Rtx-Biodiesel TG, MXT-Biodiesel TG, FAMEWAX, and Rtx-1 columns offer outstanding performance for these methods. Specifically, for the analysis of total glycerin, our fused silica Rtx-Biodiesel TG and metal MXT-Biodiesel TG columns provide the high-temperature tolerance required for successful analysis.

Rtx-Biodiesel TG Columns (fused silica)

- Linearity for all reference compounds exceeds method requirements.
- Columns with retention gaps feature SilTite µ-Union connectors for a permanent, leak-tight connection.
- Low column bleed at high temperatures.
- For glycerin and glycerides analysis, according to ASTM D6584 and EN 14105 methods.
- Stable to 380 °C.

ID	df	Length	Temp. Limits	Modification	qty.	cat.#
	0.10 µm	10 m	to 330/380 °C		ea.	10292
0.22	0.10 µm	10 m	to 330/380 °C	with 2 m x 0.53 mm ID Retention Gap (connected with SilTite μ-Union connector)	ea.	10291
0.32 mm	0.10 µm	15 m	to 330/380 °C		ea.	10294
	0.10 µm	15 m	to 330/380 °C	with 2 m x 0.53 mm ID Retention Gap (connected with SilTite μ-Union connector)	ea.	10293

Biodiesel Calibration Standards

Description	CAS#	Conc. in Solvent	CRM?	Min Shelf Life on Ship Date	Max Shelf Life on Ship Date	Shipping Conditions	Storage Temp.	qty.	cat.#
(a) () 1.2 (Butanatrial	42890-76-6	1000 μg/mL in pyridine, 1 mL/ampul	No	6 months	24 months	Ambient	10 °C or colder	ea.	33024
(s)-(-)-1,2,4-Butanetriol	42890-76-6	1000 μg/mL in pyridine, 5 mL/ampul	No	6 months	24 months	Ambient	10 °C or colder	ea.	33032
Diolein (1,3-di[cis-octadecenoyl]glycerol)	2465-32-9	5000 µg/mL in pyridine, 1 mL/ampul	No	6 months	24 months	Ambient	10 °C or colder	ea.	33022
Glycerin	56-81-5	500 μg/mL in pyridine, 1 mL/ampul	Yes	6 months	24 months	Ambient	10 °C or colder	ea.	33020
Monolein (1-mono[cis-9-octadecenoyl]-rac-glycerol)	111-03-5	5000 µg/mL in pyridine, 1 mL/ampul	No	6 months	24 months	Ambient	10 °C or colder	ea.	33021
Monopalmitin	524-44-9	5000 µg/mL in pyridine, 1 mL/ampul	Yes	6 months	24 months	Ambient	10 °C or colder	ea.	33026
Triconnia (1.2.2 Ariconnia culaturo val)	621-71-6	8000 µg/mL in pyridine, 1 mL/ampul	Yes	6 months	24 months	Ambient	10 °C or colder	ea.	33025
Tricaprin (1,2,3-tricaprinoylglycerol)	621-71-6	8000 µg/mL in pyridine, 5 mL/ampul	Yes	6 months	24 months	Ambient	10 °C or colder	ea.	33033
Triolein (1,2,3-tri[cis-octadecenoyl]glycerol)	122-32-7	5000 μg/mL in pyridine, 1 mL/ampul	Yes	6 months	24 months	Ambient	10 °C or colder	ea.	33023



Diesel:Biodiesel (80:20) Blend Standard

The biodiesel component is methyl soyate.

Description	CAS#	Conc. in Solvent	CRM?	Min Shelf Life on Ship Date	Max Shelf Life on Ship Date	Shipping Conditions	Storage Temp.	qty.	cat.#
Diesel:biodiesel (80:20)	67784-80-9	5000 μg/mL in methylene chloride. 1 mL/ampul	Yes	6 months	48 months	Ambient	25 °C nominal	ea.	31880

Silylation Derivatization Reagents

- Replace active hydrogen, reducing polarity and making the compounds more volatile.
- Increase stability of derivatives.

Silylation is the most widely used derivatization procedure for sample analysis by GC. In silylation, an active hydrogen is replaced by an alkylsilyl group such as trimethylsilyl (TMS) or *tert*-butyldimethylsilyl (*tert*-BDMS). Silyl derivatives are more volatile, less polar, and more thermally stable. As a result, GC separation is improved, and detection is enhanced.

Both TMS and *tert*-BDMS reagents are suitable for a wide variety of compounds and can be used for many GC applications. (Note that silylation reagents are generally moisture-sensitive and must be sealed to prevent deactivation.)

CAS#	CRM?	Min Shelf Life on Ship Date	Shipping Conditions	Storage Temp.	qty.	Similar to Part #	cat.#
24589-78-4	No	12 months	Ambient	Ambient	10-pk. (10x1 g)	UCT SMSTFA-0-1	35600
24589-78-4	No	12 months	Ambient	Ambient	25 g vial	UCT SMSTFA-0-25	35601
24589-78-4	No	12 months	Ambient	Ambient	10-pk. (10x1 g)	UCT SMSTFA-1-1	35602
24589-78-4	No	12 months	Ambient	Ambient	25 g vial	UCT SMSTFA-1-25	35603
25561-30-2	No	12 months	Ambient	Ambient	10-pk. (10x1 g)	UCT SBSTFA-0-1	35604
25561-30-2	No	12 months	Ambient	Ambient	25 g vial	UCT SBSTFA-0-25	35605
25561-30-2	No	12 months	Ambient	Ambient	10-pk. (10x1 g)	UCT SBSTFA-1-1	35606
25561-30-2	No	12 months	Ambient	Ambient	25 g vial	UCT SBSTFA-1-25	35607
77377-52-7	No	12 months	Ambient	Ambient	10-pk. (10x1 g)	UCT SMTBSTFA-1-1	35608
77377-52-7	No	12 months	Ambient	Ambient	25 g vial	UCT SMTBSTFA-1-25	35610
75-77-4	No	12 months	Ambient	Ambient	10-pk. (10x1 g)	UCT STMCS-0-1	35611
	24589-78-4 24589-78-4 24589-78-4 24589-78-4 25561-30-2 25561-30-2 25561-30-2 77377-52-7	24589-78-4 No 24589-78-4 No 24589-78-4 No 24589-78-4 No 25561-30-2 No 25561-30-2 No 25561-30-2 No 25561-30-2 No 77377-52-7 No	CAS# CRM? on Ship Date 24589-78-4 No 12 months 24589-78-4 No 12 months 24589-78-4 No 12 months 24589-78-4 No 12 months 25561-30-2 No 12 months 25561-30-2 No 12 months 25561-30-2 No 12 months 25561-30-2 No 12 months 77377-52-7 No 12 months 77377-52-7 No 12 months	CAS # CRM? on Ship Date Conditions 24589-78-4 No 12 months Ambient 25561-30-2 No 12 months Ambient 77377-52-7 No 12 months Ambient 77377-52-7 No 12 months Ambient	CAS# CRM? on Ship Date Conditions Storage Temp. 24589-78-4 No 12 months Ambient Ambient 25561-30-2 No 12 months Ambient Ambient 25561-30-2 No 12 months Ambient Ambient 25561-30-2 No 12 months Ambient Ambient 77377-52-7 No 12 months Ambient Ambient 77377-52-7 No 12 months Ambient Ambient	CAS # CRM? on Ship Date Conditions Storage Iemp. qty. 24589-78-4 No 12 months Ambient Ambient 10-pk. (10x1 g) 24589-78-4 No 12 months Ambient Ambient 10-pk. (10x1 g) 24589-78-4 No 12 months Ambient Ambient 25 g vial 25561-30-2 No 12 months Ambient Ambient 10-pk. (10x1 g) 25561-30-2 No 12 months Ambient Ambient 25 g vial 25561-30-2 No 12 months Ambient Ambient 10-pk. (10x1 g) 25561-30-2 No 12 months Ambient Ambient 25 g vial 77377-52-7 No 12 months Ambient Ambient 10-pk. (10x1 g) 77377-52-7 No 12 months Ambient Ambient 25 g vial	CAS # CRM? on Ship Date Conditions Storage Temp. qty. Similar to Part # 24589-78-4 No 12 months Ambient Ambient 10-pk. (10x1 g) UCT SMSTFA-0-1 24589-78-4 No 12 months Ambient Ambient 10-pk. (10x1 g) UCT SMSTFA-1-1 24589-78-4 No 12 months Ambient Ambient 25 g vial UCT SMSTFA-1-25 25561-30-2 No 12 months Ambient 10-pk. (10x1 g) UCT SMSTFA-0-1 25561-30-2 No 12 months Ambient 25 g vial UCT SMSTFA-0-25 25561-30-2 No 12 months Ambient 25 g vial UCT SMSTFA-1-1 25561-30-2 No 12 months Ambient 10-pk. (10x1 g) UCT SMSTFA-1-1 25561-30-2 No 12 months Ambient Ambient 10-pk. (10x1 g) UCT SMSTFA-1-25 77377-52-7 No 12 months Ambient Ambient 10-pk. (10x1 g) UCT SMTBSTFA-1-1 77377-52-7 No <



Analyzing Total Glycerin in Biodiesel

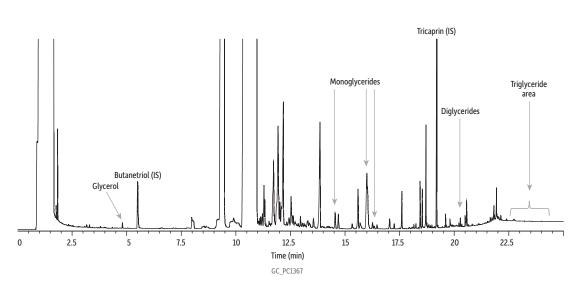
Rtx-Biodiesel TG Fused Silica Columns

Glycerin in biodiesel falls out of solution, causing gumming in fuel systems and malfunctioning of engine parts, which eventually leads to inferior engine performance. Total glycerin presents itself in two forms: free glycerin and bound glycerin in the form of glycerides. Derivatization is required for analysis, and both ASTM D6584 and EN 14105 use N-methyl-Ntrimethylsilyltrifluoroacetamide derivatization reagent.

A 10 m or 15 m x 0.32 mm ID Rtx-Biodiesel TG column with a 2 m x 0.53 mm ID retention gap performs well for the analysis of glycerin and glycerides. The retention gap is factorycoupled using a SilTite μ-Union connector. The data in Figure 1 show the elution of glycerin, monoglycerides, diglycerides, and triglycerides in B100 biodiesel following ASTM Method D6584, utilizing cool on-column injection. The Rtx-Biodiesel TG column provides good resolution and signalto-noise ratios for mono-, di-, and triglycerides.



Figure 1: The Rtx-Biodiesel TG column meets resolution criteria and shows excellent response for determining glycerin in biodiesel.



Peaks	tr (min)
1. Glycerol	4.80
2. 1,2,4-Butanetriol (IS)	5.50
3. Monoglycerides	as shown
4. Tricaprin (IS)	19.19
5. Diglycerides	20.16 - 20.9
6. Triglycerides	22.27 - 25.15

Column Rtx-Biodiesel TG with 2 m x 0.53 mm ID retention gap, 15 m, 0.32 mm ID, 0.1 μ m (cat.# 10293) Standard/Sample

Soy B100 biodiesel

Tricaprin (1,2,3-tricaprinoylglycerol) (cat.# 33025) (s)-(-)-1,2,4-Butanetriol (cat.# 33024)

Heptane

Diluent: Injection

1 μL cool on-column Temp. Program: Track oven

Oven

Oven Temp.: 50 °C (hold 1 min) to 180 °C at 15 °C/min to 230 °C at 7 °C/min to 380 °C at 30 °C/min (hold 2 min) Carrier Gas H₂, constant flow

Flow Rate: 2.7 mL/min Detector FID @ 380 °C Agilent 7890B GC Instrument

Sample preparation followed ASTM D6584-17: Soy biodiesel B100 was fortified with internal **Sample Preparation**

standards (butanetriol and tricaprin) and derivatized using MSTFA.



Comparing Fused Silica to Metal

High-temperature applications shorten the lifetime of fused silica columns due to deterioration of the polyimide resin used to make the columns. When fused silica columns are exposed to oven temperatures over 400 °C, the polyimide coating becomes brittle and the deactivation of the column is compromised. Figure 2 shows the effect of cycling a commercially available fused silica column to 430 °C for 5 minutes, 100 times. Although the column was labeled as stable up to 430 °C, the polyimide coating shows damage. The inertness of the column also deteriorates as shown by the loss of peak symmetry for the internal standard butanetriol over multiple injections (Figure 3).

Metal MXT-Biodiesel TG columns are a better alternative to fused silica columns. As shown in Figure 3, they clearly outperform high-temperature fused silica columns under the cycling conditions required for biodiesel analysis. Metal MXT-Biodiesel TG columns offer greater stability and longer column lifetimes compared to fused silica columns.




Figure 3: Stable peak shape for internal standard butanetriol on MXT-Biodiesel TG columns gives more accurate quantification. 2 **Asymmetry value** 1.8 1.6 1.4 1.2 MXT-Biodiesel TG 8.0 22 36 100 15 29 57 92 Number of Injections

Metal Column Solutions: Two Options for Increased Stability and Performance

- 0.32 mm MXT-Biodiesel TG column with a 0.53 mm retention gap, factory-coupled with an MXT low-dead-volume connector.
- 0.53 mm MXT-Biodiesel TG column with a built-in 0.53mm Integra-Gap integrated retention gap.

The primary advantage of using metal MXT columns is that they are more stable at high temperatures than fused silica columns. This means they will exhibit lower bleed, improving analytical performance, and have longer lifetimes, making them a cost-effective option. They also can be brought to high temperatures (430 °C) allowing nonvolatile material to be thermally driven off of the column, removing carryover contamination and improving cycle times.

Metal MXT-Biodiesel TG columns are offered in the same column dimensions as their fused silica counterparts. Two different column configurations are available for cool on-column injection: (1) a 10 m (or 15 m) \times 0.32 mm ID MXT-Biodiesel TG column factory-coupled to a 2 m \times 0.53 mm retention gap using an MXT connector; and (2) a 14 m \times 0.53 mm ID MXT-Biodiesel TG column with a built-in 2 m \times 0.53 mm ID Integra-Gap integrated retention gap.

Target analytes resolve well, and the solvent and triglyceride peaks show excellent symmetry on both columns (Figures 4 and 5), but the 0.53 mm MXT-Biodiesel TG column with the Integra-Gap integrated retention gap eliminates the need for a connector, making connector-related leaks a thing of the past. Peak shape for butanetriol is very good, demonstrating inertness, and the resolution and responses for the mono-, di-, and triglycerides are excellent. The leak-proof 0.53 mm MXT-Biodiesel TG column with the Integra-Gap integrated retention gap is the ultimate biodiesel solution (Figure 6).

Figure 4: Derivatized B100 samples resolve well on the 15 m x 0.32 mm MXT-Biodiesel TG column, which is factory coupled to a 0.53 mm retention gap using an MXT low-dead-volume connector. **Peaks** 1. Glycerol 2. (S)-(-)-1,2,4-Butanetriol 3. 1-Monopalmitin 4. Monoolein 5. Monostearin (l) 6. Monononadecanoin 7. 1.3-Dinonadecanoin 8. Trinonadecanoin 10 15 20 30 Time (min) GC PC1335 MXT-Biodiesel TG with 2 m x 0.53 mm ID retention gap, 15 m, 0.32 mm ID, 0.10 µm (cat.# 70291) Column Sample Soy biodiesel B100 FN 14105 custom standard 1 (cat # 572879) (s)-(-)-1,2,4-Butanetriol (cat.# 33032) MSTFA (N-methyl-N-trimethylsilyltrifluoroacetamide) (cat.# 35600) Diluent: Injection Inj. Vol.: 1 μL cool on-column Temp. Program: Oven track Oven Temp.: 50 °C (hold 1 min) to 180 °C at 15 °C/min to 230 °C at 7 °C/min to 370 °C at 10 °C/min (hold 5 min) H₂, constant flow **Carrier Gas** Flow Rate: 7 mL/min FID @ 380 °C Detector Instrument Notes The sample was derivatized with MSTFA according to the method EN 14105 (2011) procedure.



Figure 5: Excellent chromatographic quality and resolution on the 0.53 mm MXT-Biodiesel TG column with the Integra-Gap integrated retention gap. Monoglyceride zone Diglyceride zone Triglyceride zone 17.0 21.3 21.5 21.7 18.0 21.9 23.0 24.0 25.0 Tricaprin (IS) The best solution for analyzing total glycerin in biodiesel! Butanetriol (IS) Glycerin 20 Time (min) GC_PC1293 Column MXT-Biodiesel TG with 2 m Integra-Gap (integrated retention gap), 16 m total length, 0.53 mm ID, 0.16 μ m (cat.# 70289) Biodiesel (B100), derivatized Heptane Sample Diluent: Injection Inj. Vol.: Temp. Program: **Oven** 1 μL cold on-column Oven track 50 °C (hold 1 min) to 180 °C at 15 °C/min to 230 °C at 7 °C/min to 380 °C at 30 °C/min (hold 5 min) He, constant flow 3 mL/min FlD @ 380 °C Agilent 7890A GC Oven Temp.: Carrier Gas Flow Rate: Detector Instrument

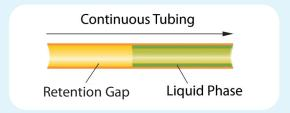


MXT-Biodiesel TG Columns (Siltek-treated stainless steel)

- Fast analysis times and sharp mono-, di-, and triglyceride peaks.
- \bullet Temperature range: -60 to 430 °C

ID	df	Length	Temp. Limits	Modification	Column Config	qty.	cat.#
0.53	0.16 µm	14 m	-60 to 380/430 °C	with 2 m Integra-Gap (Total column length = 16 meters.)	7" 11-pin cage	ea.	70289
0.53 mm	0.16 µm	14 m	-60 to 380/430 °C	with 2 m Integra-Gap (Total column length = 16 meters.)	3.5" Coil	ea.	70289-273
	0.10 μm	10 m	-60 to 380/430 °C		7" 11-pin cage	ea.	70292
	0.10 μm	10 m	-60 to 380/430 °C	with 2 m x 0.53 mm ID Retention Gap (Connected with low-dead-volume MXT connector.)	7" 11-pin cage	ea.	70290
0.32 mm	0.10 μm	15 m	-60 to 380/430 °C		7" 11-pin cage	ea.	70293
	0.10 μm	15 m	-60 to 380/430 °C	with 2 m x 0.53 mm ID Retention Gap (Connected with low-dead-volume MXT connector.)	7" 11-pin cage	ea.	70291
0.53 mm		2 m	-60 to 380/430 °C	Retention Gap	7" 11-pin cage	ea.	70294

Figure 6: The Ultimate Biodiesel Solution: MXT-Biodiesel TG column with Integra-Gap integrated retention gap.



The 0.53 mm MXT-Biodiesel TG columns are an innovative alternative to using a 0.32 mm column coupled to a 0.53 mm retention gap. Restek applied the Integra-Gap integrated retention gap technology to the 0.53 mm MXT-Biodiesel TG columns, eliminating the column coupling. These 100% leak-proof columns feature a built-in retention gap, reducing the risk of peak broadening and tailing, and guaranteeing the user many analyses without downtime.



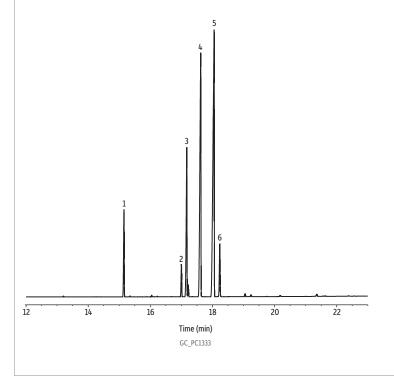
Analyzing FAMEs in Biodiesel

FAMEs are the desired end product of biodiesel production, and they are analyzed to determine the quality and cetane number of the final product. A FAMEWAX fused silica GC column affords excellent peak symmetry, resolution, and reproducibility for determining the FAMEs and linolenic acid methyl ester content in B100 biodiesel fuel, following European standard method EN 14103.

As shown in Figure 7, C16:0-C18:3 FAMEs can be determined using a 30 m x 0.25 mm ID x 0.25 µm FAMEWAX column. Particularly notable are the stability of the baseline, excellent peak symmetry, and baseline resolution of all compounds of interest. The FAMEWAX column shows excellent peak shape for all FAMEs, even at low concentrations, which is critical for accurate quantification.

Marine-sourced or algal biodiesel could contain a significant amount of polyunsaturated fatty acid (PUFA) methyl esters (≥ 4 double bonds). Biodiesel with a high concentration of PUFA methyl esters will show poor oxidation stability and can self-polymerize, which is an undesirable quality in fuels. Method EN 15779 describes the procedure for the analysis and quantification of the four most prevalent PUFA methyl esters present in marine biodiesel. A FAMEWAX column will separate PUFA methyl esters and FAME C23:0 (which is used as an internal standard) from other components in biodiesel. Visit www.restek.com/ezgc to model various chromatographic analyses using our FAMEWAX library.

Figure 7: Stable baselines, excellent peak symmetry, and rapid, baseline resolution of all compounds characterize FAMEs analyses on a FAMEWAX column.



	Structural
Peaks tr (min)	Nomenclature
1. Methyl palmitate 15.149	C16:0
2. Methyl stearate 16.997	C18:0
3. Methyl oleate 17.171	C18:1 (cis-9)
4. Methyl linoleate 17.621	C18:2 (cis-9,12)
5. Methyl nonadecanoate 18.052	C19:0
6. Methyl linolenate 18.235	C18:3 (cis-9,12,15)

FAMEWAX, 30 m, 0.25 mm ID, 0.25 μm (cat.# 12497) Column

Sample Soy B100 biodiesel

Methyl nonadecanoate (cat.# 35055) Diluent: Toluene

10 mg/mL, EN 14103 (2011) method preparation Conc.:

Injection 1 uL split (split ratio 100:1) Inj. Vol.:

Topaz 4.0 mm ID Precision inlet liner w/ wool (cat.# 23305) Liner:

Oven Oven Temp. 60 °C (hold 2 min) to 200 °C at 10 °C/min to 240 °C at 5 °C/min (hold 7 min)

Carrier Gas H₂, constant flow Flow Rate: 1.7 mL/min Detector FID @ 250 °C Instrument Agilent 7890B GC



FAMEWAX Columns (USP G16) (fused silica)

polar phase; Crossbond polyethylene glycol

- Application-specific columns for FAMEs, specially tested with a FAME mixture.
- Temperature range: 20 °C to 250 °C.

The elution order of polyunsaturated FAMEs on FAMEWAX columns is comparable to that on other Carbowax columns, but baseline resolution is achieved in significantly less time.

ID	df	Length	Temp. Limits	qty.	cat.#
0.25 mm	0.25 μm	30 m	20 to 240/250 °C	ea.	12497
0.32 mm	0.25 μm	30 m	20 to 240/250 °C	ea.	12498
0.53 mm	0.50 μm	30 m	20 to 250 °C	ea.	12499

Analyzing Methanol in Biodiesel

Methanol is commonly used to produce biodiesel by transesterification of triglycerides to methyl esters. The amount of residual methanol must be determined because engine performance can be negatively affected if the methanol concentration in the final product is too high. Methanol in biodiesel is quantified using a headspace method (e.g., EN 14110). We recommend an Rtx-1 column (30 m, 0.32 mm ID, 3 μ m) for this analysis. The selectivity of the Rtx-1 column is ideal for resolving methanol from interfering peaks in biodiesel fuels.

Conclusion

Whether testing for glycerin, FAMEs, or methanol, Restek can supply the high-quality chromatography products required for biodiesel testing. We offer an array of metal and fused silica GC columns designed for high-performance biodiesel analysis, including our innovative MXT-Biodiesel TG column with an Integra-Gap integrated retention gap (Table II). Our columns, accessories, and reference materials are designed to improve analytical quality, simplify lab work, and increase productivity. Rely on Restek for innovative solutions to your biodiesel testing needs.



Table II GC column selection guide for biodiesel fuel methods.

			ASTM D6584	EN 14103, EN15779	EN 14105 Free and Total	EN 14110
- 1-111 1			Free and Total	FAMEs and Linolenic	Glycerin and Mono,	
Fused Silica GC Columns	Description	Injection Type	Glycerin	Acid Methyl Ester	Di, and Triglycerides	Methanol
Rtx-Biodiesel TG (max temp. 380°C)	15 m, 0.32 mm ID, 0.1 μm with 2 m x 0.53 mm ID retention gap	cool on-column	10293	_	10293	_
Rtx-Biodiesel TG (max temp. 380°C)	15 m, 0.32 mm ID, 0.1 μm	PTV**	10294	_	10294	
Rtx-Biodiesel TG (max temp. 380°C)	10 m, 0.32 mm ID, $0.1\mu m$ with 2 m x 0.53 mm ID retention gap	cool on-column	10291	_	10291	_
Rtx-Biodiesel TG (max temp. 380°C)	10 m, 0.32 mm ID, 0.1 μm	PTV**	10292	_	10292	_
FAMEWAX	30 m, 0.25 mm ID, 0.25 μm	split/splitless	_	12497	_	_
Rtx-1	30 m, 0.32 mm ID, 3.0 μm	headspace	_	_	_	10184
Metal (MXT) GC Columns						
*MXT-Biodiesel TG (max temp. 430°C)	14 m, 0.53 mm ID, 0.16 μm with 2 m Integra Gap	cool on-column	70289	_	70289	_
MXT-Biodiesel TG (max temp. 430°C)	15 m, 0.32 mm ID, 0.1 μm with 2 m x 0.53 mm ID retention gap	cool on-column	70291	_	70291	_
MXT-Biodiesel TG (max temp. 430°C)	15 m, 0.32 mm ID, 0.1 μm	PTV**	70293	_	70293	_
MXT-Biodiesel TG (max temp. 430°C)	10 m, 0.32 mm ID, $0.1\mu m$ with 2 m x 0.53 mm ID retention gap	cool on-column	70290	_	70290	_
MXT-Biodiesel TG (max temp. 430°C)	10 m. 0.32 mm ID. 0.1 um	PTV**	70292		70292	

 $^{{\}bf *Recommended}\ for\ total\ glycerin\ analysis.\ {\bf **PTV=} programmed\ temperature\ vaporizer.$

Rtx-1 Columns (fused silica)

nonpolar phase; Crossbond dimethyl polysiloxane

- General-purpose columns for solvent impurities, PCB congeners (e.g., Aroclor mixes), simulated distillation, arson accelerants, gases, natural gas odorants, sulfur compounds, essential oils, hydrocarbons, semivolatiles, pesticides, oxygenates.
- Long lifetime and very low bleed at high operating temperatures.
- Equivalent to USP G1, G2, G38 phases.

ID	df	Length	Temp. Limits	qty.	Similar to Part #	cat.#
	3.00 µm	15 m	-60 to 280/300 °C	ea.	Agilent 123-1014; Scion/Bruker/ Varian CP8550	10181
0.22	3.00 µm	30 m	-60 to 280/300 °C	ea.	Agilent 123-1034, 19091Z-513; Scion/ Bruker/Varian CP8687	10184
0.32 mm	3.00 µm	60 m	-60 to 280/300 °C	ea.	Agilent 123-1064; Phenomenex 7KM-G001-36; Scion/Bruker/Varian CP8689	10187
-	3.00 µm	105 m	-60 to 260/280 °C	ea.		10190







27088

GC Accessories

10 mm Premium Non-Stick BTO Septa

Description	Diameter	qty.	cat.#
Drawium Non stiel DTO Conto	10 mm	50-pk.	27088
Premium Non-stick BTO Septa	10 mm	100-pk.	27089



11 mm Premium Non-Stick BTO Septa

Description	Diameter	qty.	Similar to Part #	cat.#
Premium Non-stick	11 mm (7/16"), with Center- Guide, predrilled	50-pk.	Agilent 5181-3383-50, 5183-4757, 5183-4761; Grace 15132, 8603938; Thermo Fisher Scientific 31303233	27090
BTO Septa	11 mm (7/16"), with Center- Guide, predrilled	100-pk.	Agilent 5183-4757-100, 5183-4759-100	27091



11.5 mm Premium Non-Stick BTO Septa

Description	Diameter	qty.	cat.#
Drawium Nan atial RTO Canta	11.5 mm, with CenterGuide	50-pk.	27092
Premium Non-stick BTO Septa	11.5 mm, with CenterGuide	100-pk.	27093



12.7 mm Premium Non-Stick BTO Septa

Description	Diameter	qty.	cat.#
Premium Non-stick BTO Septa	12.7 mm (1/2"), with CenterGuide	48-pk.	27094



17 mm Premium Non-Stick BTO Septa

Description Diameter		qty.	Similar to Part #	cat.#
Premium Non-stick BTO Septa	17 mm, with CenterGuide	48-pk.	Grace 15133, 8603939	27096

Note: Due to differences in inlet design, the actual septum temperature for a given inlet set point can vary by manufacturer. Restek recommends using only BTO septa in older Thermo TRACE and Focus GCs. For Thermo TRACE 1300/1310, 1600/1610 GCs, this recommendation does not apply; septa can be used to their maximum recommended temperature.

*For all injectors, minimum recommended operating temperature for BTO septa is 250 °C.



5 mm Premium Non-Stick BTO Septa

Description	Diameter	qty.	Similar to Part #	cat.#
Premium Non-stick BTO Septa	5 mm, with CenterGuide, predrilled	50-pk.	Agilent 5181-1260, 5183-4758	27082
	5 mm, with CenterGuide, predrilled	100-pk.		27083



9 mm Premium Non-Stick BTO Septa

Description	Diameter	qty.	Similar to Part #	cat.#
Premium Non-stick BTO Septa	9 mm, with CenterGuide	50-pk.	Grace 15129, 8603937	27084
	9 mm, with CenterGuide	100-pk.		27085



9.5 mm Premium Non-Stick BTO Septa

Description	Diameter qty.		Similar to Part #	cat.#
Describes Non-stide DTO Conta	9.5 mm (3/8")	50-pk.	Grace 15131, 2106410	27086
Premium Non-stick BTO Septa	9.5 mm (3/8")	100-pk.		27087



Note: Due to differences in inlet design, the actual septum temperature for a given inlet set point can vary by manufacturer. Restek recommends using only BTO septa in older Thermo TRACE and Focus GCs. For Thermo TRACE 1300/1310, 1600/1610 GCs, this recommendation does not apply; septa can be used to their maximum recommended temperature.

*For all injectors, minimum recommended operating temperature for BTO septa is 250 °C.

Shimadzu Plug Premium Non-Stick BTO Septa

Description	Diameter	qty.	Similar to Part #	cat.#
Drawium Non atial DTO Conta	Shimadzu Plug	50-pk.		27098
Premium Non-stick BTO Septa	Shimadzu Plug	100-pk.	Grace 15134, 2106411	27099

Note: Due to differences in inlet design, the actual septum temperature for a given inlet set point can vary by manufacturer. *For all injectors, minimum recommended operating temperature for BTO septa is 250 °C.



Learn more about our premium non-stick BTO and Thermolite Plus septa at www.restek.com/septa





Graphite Capillary Ferrules for 1/16-Inch Compression-Type Fittings

Description	Ferrule ID	Fits Column ID	Fitting Size	Material	Used with	qty.	Similar to Part #	cat.#
Ferrules	0.5 mm	0.32 mm	1/16"	Graphite		10-pk.		20201
rerrutes	0.8 mm	0.45/0.53 mm	1/16"	Graphite		10-pk.	Grace 8620138	20202

Vespel/Graphite Capillary Ferrules for 1/16-Inch Compression-Type Fittings



Description	Ferrule ID	Fits Column ID	Fitting Size	Material	Used with	qty.	Similar to Part #	cat.#
Farmelan	0.5 mm	0.32 mm	1/16"	VG2, 60% Vespel/40% Graphite		10-pk.	Grace 5124714, 100/0.5-VG2	20212
Ferrules	0.8 mm	0.45/0.53 mm	1/16"	VG2, 60% Vespel/40% Graphite		10-pk.	Grace 5124716, 100/0.8-VG2	20213



FID Replacement Jets

Available in standard or Siltek-treated, high-performance versions.

Capillary Adaptable FID Replacement Jet

for Agilent 5890/6850/6890 GCs

Engineered with a fluted tip to guide the capillary column into the jet.

Instrument	Length	Туре	qty.	Similar to Part #	cat.#
for Agilent 5890/6850/6890 GCs	61.5 mm	Standard, 0.011" ID Tip	ea.	Agilent 19244-80560	20670
for Agilent 5890/6850/6890 GCs	61.5 mm	Standard, 0.011" ID Tip	3-pk.	Agilent 19244-80560	20671
for Agilent 5890/6850/6890 GCs	61.5 mm	High-Performance Siltek Treated, 0.011" ID Tip	ea.	Agilent 19244-80560	20672
for Agilent 5890/6850/6890 GCs	61.5 mm	High-Performance Siltek Treated, 0.011" ID Tip	3-pk.	Agilent 19244-80560	20673



Capillary Dedicated FID Replacement Jet

for Agilent 5890/6850/6890/7890 GCs

Instrument	Length	Туре	qty.	Similar to Part #	cat.#
for Agilent 5890/6850/6890/7890 GCs	43 mm	Standard, 0.011" ID Tip	ea.	Agilent G1531-80560	21621
for Agilent 5890/6850/6890/7890 GCs	43 mm	Standard, 0.011" ID Tip	3-pk.	Agilent G1531-80560	21682
for Agilent 5890/6850/6890/7890 GCs	43 mm	High-Temperature, 0.018" ID Tip	ea.	Agilent G1531-80620	23078
for Agilent 5890/6850/6890/7890 GCs	43 mm	High-Temperature, 0.018" ID Tip	3-pk.	Agilent G1531-80620	23079
for Agilent 5890/6850/6890/7890 GCs	43 mm	High-Performance Siltek Treated, 0.011" ID Tip	ea.	Agilent G1531-80560	21620
for Agilent 5890/6850/6890/7890 GCs	43 mm	High-Performance Siltek Treated, 0.011" ID Tip	3-pk.	Agilent G1531-80560	21683



Restek Electronic Leak Detector

New and improved! Prevent small leaks from causing big problems with a Restek leak detector.

- Detects a broad range of gases and indicates leak severity with both an LED display and audible tone.
- No more waiting for a full charge—can be operated during charging or used up to 12 hours between charges.
- Charging kit includes both universal AC power adaptor and USB charging cable so you can charge anywhere, anytime.
- Pinpoint very small gas leaks quickly and accurately before they cause damage and downtime.
- Compact, handheld unit is easy to operate and convenient to use anywhere you need to check for leaks.

Backed by a one-year warranty, the Restek leak detector is the industry standard for performance and affordability in handheld leak detectors.

Description	Includes	qty.	cat.#
Restek Electronic Leak	carrying case, universal AC power adaptor [U.S., UK, Europe, Australia, Japan],		28500
Detector	6-ft USB charging cable	ea.	28300

Avoid using liquid leak detectors on a GC! Liquids can be drawn into the system and/or into the leak detector.



28500

Leak Detector Specifications
Detectable Gases: Helium, nitrogen, argon, carbon dioxide, hydrogen*
Battery: Rechargeable nickel-metal hydride (NiMH) internal battery pack (12 hours normal operation)
Ambient Temperature: 50–98.6 °F (10–37 °C)
Humidity Range: 0–97%
Warranty: One year
Certification/Compliance: CE (EU, Korea, Japan, Australia);
CSA/UL tested, not listed; WEEE; CEC; China RoHS 2; UKCA Indoor Use Only

Small Probe Adaptor for Restek Electronic Leak Detector

Compatible with both current (cat.# 28500) and legacy (cat.# 22655) leak detector models.

Description	qty.	cat.#
Small Probe Adaptor for Leak Detector	ea.	22658



Soft-Sided Storage Case for Restek Leak Detector or ProFLOW 6000 Electronic Flowmeter

Optional soft-sided storage case is ideal for storing your leak detector or flowmeter in smaller spaces, such as your toolbox.

Compatible with both current (cat.# 28500) and legacy (cat.# 22655) leak detector models.

Description	qty.	cat.#
Soft-Sided Storage Case for Restek Leak Detector or ProFLOW 6000 Flowmeter	ea.	22657



22657



^{*}Caution: The Restek electronic leak detector should only be used to detect trace amounts of hydrogen in a noncombustible environment. It is NOT designed for determining leaks in a combustible environment. A combustible gas detector should be used for determining combustible gas leaks under any condition. When using it to detect hydrogen, the Restek electronic leak detector may only be used for determining trace amounts in a GC environment.

Parker PEM Hydrogen Generators

- Proton exchange membrane (PEM) cell eliminates the need for liquid electrolytes.
- Reliably generate 99.9995% pure hydrogen—for better chromatography.
- Eliminates high-pressure cylinders—greater convenience and improved lab safety.
- Compact unit, requiring only one square foot of bench space.
- Quick and easy to service and maintain; unique display lighting changes color for easy status checks and water level indication.
- Comes with a set of universal power adapters for U.S., European, and Asian plug types.
- Automatic safety feature shuts the generator down if a hydrogen leak is detected.
- Warranty: one year from date of purchase on system and two years from date of purchase on cell life.

Description	Model #	Capacity	Certification/Compliance	qty.	cat.#
Hydrogen Generator	H2PEM-100	100 cc/min	CE, CSA, UL, cUL	ea.	23065
	H2PEM-165	165 cc/min	CE, CSA, UL, cUL	ea.	23066
	H2PEM-260	260 cc/min	CE, CSA, UL, cUL	ea.	23067
	H2PEM-510	510 cc/min	CE, CSA, UL, cUL	ea.	23068



Safer alternative to high-pressure gas cylinders!

Specifications

Purity: 99.995% pure hydrogen Delivery Pressure: 5-100 psig ± 0.5 psig (69-689 kPa ± 7 kPa) Outlet Port: 1/8" compression Electrical Requirements: 100-230 VAC/50-60 Hz Physical Dimensions: 17.12" h x 13.46" w x 17.95" d (43.48 x 34.19 x 45.6 cm)

Shipping Weight: 59 lb (27 kg) dry

Parker Replacement and Maintenance Components for Hydrogen Generators

Description	Includes	Vendor cat.#	qty.	Similar to Part #	cat.#
Replacement Desiccant Cartridge for H2PEM Generators		MKH- 2PEM-D	ea.	Parker Domnick Hunter 604970412	23069
6-Month Maintenance Kit for H2PEM Generators	deionizer cartridge (1); water filter (1); environ- mental filters (3)	MKH- 2PEM-6M	kit	Parker Domnick Hunter 604970600	23070
24-Month Maintenance Kit for H2PEM Generators	deionizer cartridge (1); water filter (1); environ- mental filters (3); water level sensor (1); water pump (1); and desiccant cartridge (1)	MKH- 2PEM-24M	kit	Parker Domnick Hunter 604970532	23071





Questions? Contact us or your local Restek representative (www.restek.com/contact-us).

Restek patents and trademarks are the property of Restek Corporation. (See www.restek.com/Patents-Trademarks for full list.) Other trademarks in Restek literature or on its website are the property of their respective owners. Restek registered trademarks are registered in the U.S. and may also be registered in other countries. To unsubscribe from future Restek communications or to update your preferences, visit www.restek.com/subscribe To update your status with an authorized Restek distributor or instrument channel partner, please contact them directly.

© 2022 Restek Corporation. All rights reserved. Printed in the U.S.A.

www.restek.com



Lit. Cat.# PCSS1409C-UNV

