

Rxi-624Sil MS Columns

Exceptionally Inert, Low-Bleed Columns for Volatiles Analysis

- **Optimized selectivity** for volatiles and polar compounds ensures good separations.
- **Highly inert columns** improve accuracy and allow lower detection limits, even for active compounds.
- Most thermally stable 624 column available up to 320 °C; low bleed, fully MS compatible.





Increase Confidence in Data Accuracy

While midpolarity 624 columns are widely used for analyzing polar analytes and volatile organic compounds (VOCs), not all columns combine the selectivity needed for critical separations with the high inertness and low bleed that can further improve data quality. Whether you are developing methods for residual solvents, analyzing environmental VOCs, or running other applications for volatile organics, you can improve data quality with Rxi-624Sil MS columns. These columns incorporate an optimized stationary phase chemistry, unique column deactivation, and tightly controlled manufacturing process that is specifically designed to provide the high inertness and thermal stability needed for greater accuracy and lower detection limits. The unique selectivity, inertness, and thermal stability of the Rxi-624Sil MS column make it ideal for numerous applications, from detecting impurities in pharmaceuticals to monitoring environmental VOCs.

Exceptional Inertness Provides Better Peak Shape, Higher Sensitivity, and More Accurate Data

Column inertness is difficult to achieve but critical to improving data quality. The deactivation process used for Rxi-624Sil MS columns yields a fully passivated surface that is demonstrably more inert than other 624-type columns. Comprehensive deactivation results in higher responses, more symmetrical peaks, and easy, accurate integration, even for active compounds at low levels (Figures 1 and 2). Rxi-624Sil MS columns, with their superior deactivation, provide the inertness needed for improved linearity, greater accuracy, and lower detection limits.

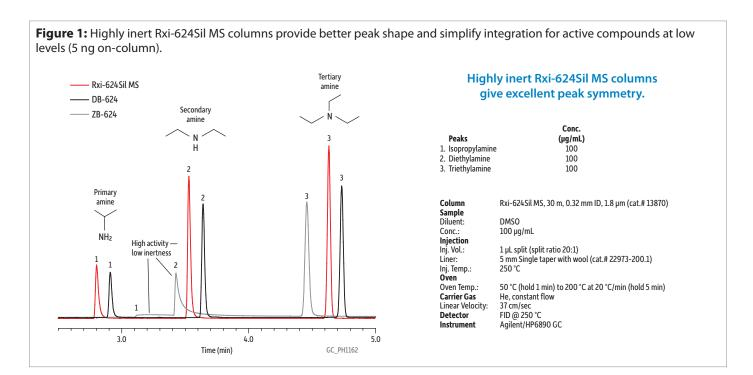


Figure 2: Active compounds like isopropylamine can be more accurately integrated on an Rxi-624Sil MS column, lowering limits of quantification (LOQs) and increasing data accuracy. 100 ng Same conditions as Figure 1. Improve sensitivity and confidence in Rxi-624Sil MS **ZB-624** Reproducible retention data accuracy with Poor peak shape times and accurate an Rxi-624Sil MS prevents accurate integration integration below 50 ng column. 50 ng 5-100 ng on-column, $R^2 = 0.99996$ GC PH1163 GC PH1164 5 na - no response 2.70 2.80 2.90 2.60 2.70 2.80 2.90 3.00 3.10 3.20

Lowest Bleed 624 Available—Assured GC-MS Compatibility

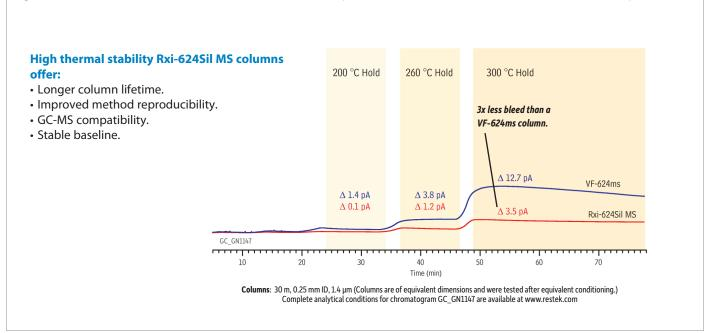
In addition to providing greater inertness and more accurate results for active compounds, the Rxi-624Sil MS column offers higher temperature stability than any other column in its class (Table I, Figure 3). Even though most 624 columns provide adequate selectivity for polar compounds, poor thermal stability results in stationary phase bleed that can reduce column lifetime, decrease detector sensitivity, and interfere with the quantification of later eluting compounds. The highly effective stationary phase bonding chemistry of the Rxi-624Sil MS column ensures extremely low bleed up to 320 °C. While other 624 columns generate too much bleed to be useful for continuous mass spectrometry work, the Rxi-624Sil MS column is fully compatible with both quadrupole and ion trap mass spectrometers. In addition to MS compatibility, higher thermal stability results in more stable baselines, longer column lifetimes, and improved method reproducibility.

Table I: The Rxi-624Sil MS column has the highest thermal stability of any 624 column.

Column	Manufacturer	Maximum Programmable Temperature	
Rxi-624Sil MS	Restek	320 °C	
VF-624ms	Varian	300 °C	
DB-624	Agilent J&W	260 °C	
ZB-624	Phenomenex	260 °C	

Data obtained from company website or literature for a 30 m x 0.25 mm x 1.4 μ m df column.

Figure 3: The Rxi-624Sil MS column has the lowest bleed of any column in its class and provides true GC-MS capability.



get more

For more information on the Rxi-624Sil MS column, visit www.restek.com and review our technical literature.

• Optimized Volatiles Analysis Ensures Fast VOC Separations (application note EVAN1271)



Assure Reliable Separation of Volatile Impurities in Pharmaceuticals

In the pharmaceutical industry, timing and certainty are everything. Time-to-market is a key driver for new drugs, and efficient batch testing is critical for releasing approved products. Whether developing new methods or conducting routine analysis, increasing productivity depends on choosing the right column for the application. Rxi-624Sil MS columns provide enhanced retention of polar compounds and volatile analytes, as well as full MS compatibility, making them the best choice for many drug analyses.

Fast, Effective Method Development

Often, 1- and 5-type columns are used initially for GC-MS method development because of their thermal stability; however, their nonpolar character results in poor retention for polar compounds, which increases method development time. In contrast, effective methods can be developed quickly on midpolarity Rxi-624Sil MS columns because they provide greater retention and selectivity for polar compounds as well as good thermal stability. For example, highly volatile, polar alkyl halide genotoxic impurities are difficult to retain on 1s and 5s, but Rxi-624Sil MS columns provide the retention needed to ensure adequate separation (Figure 4). Increased retention makes GC-MS analysis easier to control and ultimately allows faster method development.

Improving Results for Routine Analysis

Once a drug is approved, fast, reliable methods are needed for routine batch analysis. Establishing system suitability is an important part of these procedures and a major factor in overall lab productivity. Rxi-624Sil MS columns provide the optimized selectivity and guaranteed reproducibility needed to increase pass rates. For example, batch throughput can be improved for residual solvent testing under USP <467> by using a column that provides increased resolution for system suitability components (Figure 5). Greater resolution of critical pairs means higher system suitability pass rates, which allows more batches to be analyzed per shift.

Optimized phase chemistry, complete column deactivation, and tightly-controlled manufacturing make Rxi-624Sil MS columns the best choice for many pharmaceutical applications. With better retention of polar volatiles, lower bleed, and higher inertness, Rxi-624Sil MS columns can improve lab productivity by allowing new methods to be developed quickly and routine applications to be run more reliably.

TECH TIP!



Tim Herring, Technical Service Specialist

When running USP <467> by headspace, using a smaller bore liner (1 mm) can improve system suitability pass rates. Larger bore liners (4 mm) are used with direct liquid injection because the sample is vaporized in the injection port, and the liner must be able to accommodate the solvent expansion volume. In contrast, in headspace analysis, the sample is vaporized in a vial instead of the injection port, so a large volume liner is not needed, and, in fact, it can be deleterious. In headspace methods, using a smaller bore liner reduces band broadening by increasing linear velocity, allowing faster sample transfer and improving resolution.

Resolution passes USP <467> criteria when using a 1 mm liner (red line) but fails if a 4 mm liner is used (black line).

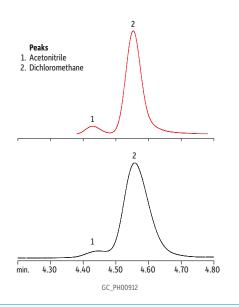
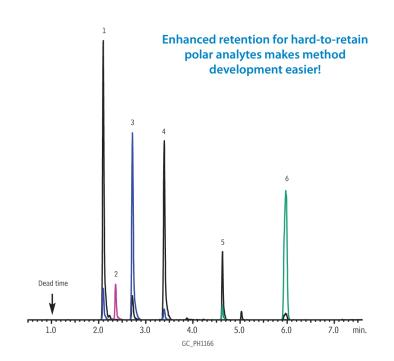




Figure 4: Polar compounds, such as alkyl halides, are highly retained on midpolarity Rxi-624Sil MS columns, making method development faster and easier than on a nonpolar 1- or 5-type column.



Peaks

- 1. 2-Chloropropane
- 2. Bromoethane
- 3. 1-Chloropropane 4. 2-Bromopropane
- Z-Bromopropane
 Butyl chloride
- 6. 1-Bromobutane

Column Rxi-624Sil MS, 20 m, 0.18 mm ID, 1.00 μm (cat.# 13865)

Sample
Diluent: DMSO
Conc.: 1 µg/mL
Injection

Liner:

Inj. Vol.: 1 µL splitless (hold 0.5 min.)

3.5 mm Single Gooseneck Liner with wool placed 3 cm

from top (middle) (cat.# 22286)

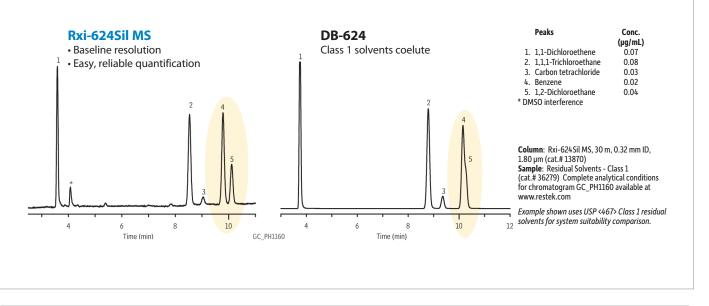
Inj. Temp.: 220 °C Purge Flow: 3 mL/min. **Oven**

Oven Temp: 40 °C (hold 3 min.) to 200 °C at 20 °C/min.

Carrier Gas He. constant flow Linear Velocity: 40 cm/sec. Detector MS Mode: Scan Transfer Line Temp.: 280 °C Quadrupole 280 °C Analyzer Type: Source Temp.: Solvent Delay Time: 0.5 min. Ionization Mode FI 30-300 amu Scan Range:

Scan Rate: 5 scans/sec.
Instrument Shimadzu 2010 GC & QP2010+ MS
Notes Ions displayed: 42, 43, 57, 108 m/z

Figure 5: System suitability pass rates can be improved with Rxi-624Sil MS columns. The innovative polymer chemistry provides greater resolution of critical pairs that are difficult to separate on other 624 type columns.





Custom Residual Solvent Mixes

A perfect match for validated residual solvent methods

Save time and money with mixes prepared to your specific solvent set and concentrations. The more you buy the less you pay per ampul!

Easy online order form! www.restek.com/solutions



Improve Productivity and Resolve Critical Pairs in Environmental Samples

Fast sample throughput is a primary concern for environmental labs interested in improving productivity. Volatiles methods typically are time-consuming, but developing optimized procedures can be challenging because compound lists are extensive, and analytes vary significantly in chemical characteristics. The selectivity and inertness of Rxi-624Sil MS columns make them ideal for optimizing environmental volatiles methods for better resolution and faster analysis time.

Establishing conditions that maximize sample throughput can be difficult because conditions optimized for speed can result in problematic coelutions while conditions optimized for resolution can result in long analysis times. The exceptional inertness of Rxi-624Sil MS columns produces highly symmetrical peaks for active compounds, which improves resolution and allows separations to be maintained even under faster conditions. As shown in Figure 6, an optimized method was developed using an Rxi-624Sil MS column to maintain adequate resolution while throughput was maximized by synchronizing purge-and-trap cycles with instrument cycles.

Initially, several critical pairs were chosen for computational modeling using Pro EZGC software. The temperature program first determined by the software provided the best resolution but also resulted in an analysis time of 19 minutes. Since the purge-and-trap cycle time was 16.5 minutes, other conditions were evaluated to see if adequate resolution could be maintained using a faster instrument cycle. The final program reduced instrument downtime by better synchronizing purge-and-trap cycles with instrument cycles, and also provided excellent resolution. Using these conditions, up to 36 samples can be analyzed following EPA Method 8260 in a 12-hour shift.

Labs interested in optimizing both sample throughput and resolution of VOCs can adopt the synchronized conditions established here on Rxi-624Sil MS columns to maximize productivity and assure accurate, reliable results.



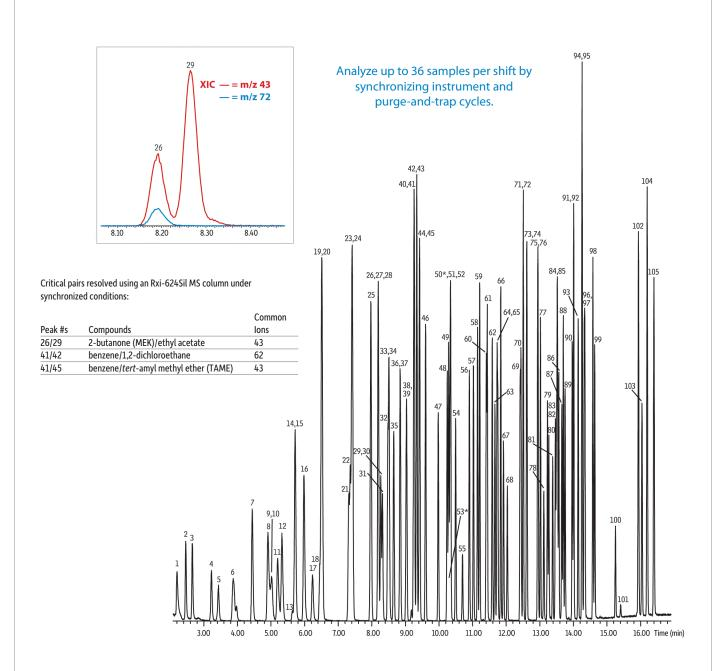
Start saving time today—

develop, optimize, or translate methods quickly and with confidence using Restek's *EZGC* online software suite!

www.restek.com/ezgc



Figure 6: Using an Rxi-624Sil MS column under optimized conditions increases productivity by assuring good resolution and minimal downtime when analyzing environmental volatiles.



 $For peak identifications \ and \ conditions \ visit \ www.restek.com \ and \ enter \ chromatogram \ GC_EV1169 \ in \ the \ search \ function.$



Rxi-624Sil MS Columns (fused silica)

midpolarity Crossbond phase

- \bullet Low-bleed, high-thermal stability column—maximum temperatures up to 300–320 °C.
- Inert—excellent peak shape for a wide range of compounds.
- Selective—G43 phase highly selective for volatile organics, terpenes, and residual solvents, great choice for USP<467>.
- Manufactured for column-to-column reproducibility—well suited for validated methods.
- Temperature Range: -20 °C to 320 °C.

ID	df	Length	Temp. Limits	qty.	cat.#
0.18 mm	1.00 μm	20 m	-20 to 300/320 °C	ea.	13865
0.25 mm	1.40 µm	30 m	-20 to 300/320 °C	ea.	13868
	1.40 µm	60 m	-20 to 300/320 °C	ea.	13869
0.32 mm	1.80 µm	30 m	-20 to 300/320 °C	ea.	13870
	1.80 µm	60 m	-20 to 300/320 °C	ea.	13872
0.53 mm	3.00 µm	30 m	-20 to 280/300 °C	ea.	13871
	3.00 µm	60 m	-60 to 280/300 °C	ea.	13873
	3.00 µm	75 m	-60 to 280/300 °C	ea.	13874
	3.00 µm	105 m	-60 to 280/300 °C	ea.	13875



ordering notes

Custom lengths and film thicknesses available. Contact Technical Service or your local Restek representative.

SAVE MONEY! Get six columns for the price of five. Contact Customer Service or your local Restek representative for details!



ProFLOW 6000Electronic Flowmeter

- Measures volumetric flow for most gases across a range of 0.5-500 mL/min.
- NIST traceable calibration.
- Ex rating (electrical apparatus for explosive gas atmospheres) for hydrogen and related gas types.
- Accuracy of \pm 2% of flow or \pm 0.2 mL/min., whichever is greater.
- Data output via USB port.

Go to www.restek.com/flowmeter for product features.



Questions? Contact us or your local Restek representative (www.restek.com/contact-us).

Restek patents and trademarks are the property of Restek Corporation. (See www.restek.com/Patents-Trademarks for full list.) Other trademarks in Restek literature or on its website are the property of their respective owners. Restek registered trademarks are registered in the U.S. and may also be registered in other countries. To unsubscribe from future Restek communications or to update your preferences, visit www.restek.com/subscribe To update your status with an authorized Restek distributor or instrument channel partner, please contact them directly.

© 2023 Restek Corporation. All rights reserved. Printed in the U.S.A.

www.restek.com



Lit. Cat.# GNSS1334B-UNV

